

4IFE-ABT1312-5GF

High Gain Outdoor TV Aerial with 5G Filter

Technical data:

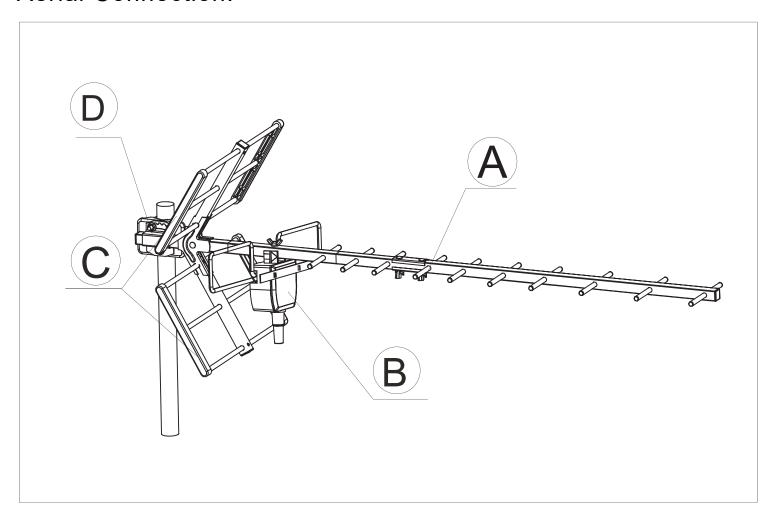
Frequency	Channels	Imped	No.of	Aerial	Front-back	Beam Width	Aerial
Range		ance	Elements	Gain	Ratio	H/V	Length
470~700 MHz	21-48	75 Ω	12	11-13dB	15-20dB	H34°/V28°	1050mm

CAUTION: When mounting the assembled aerial, always observe safety precautions and use the correct equipment. Unless you are competent in the use of ladders and other access equipment, do not work outdoors at roof height. If in any doubt, refer to a qualified aerial installer.

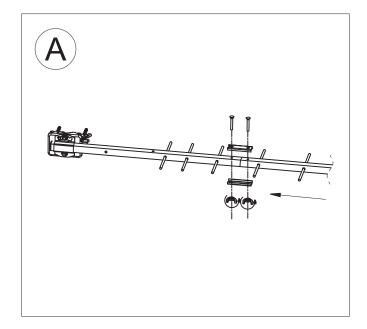
For optimum results install the aerial using double screened digital coax cable and screened coax outlets. You will need to fit the coax cable with the F type connector to connect to the downlead (not supplied) to the F socket on the aerial.

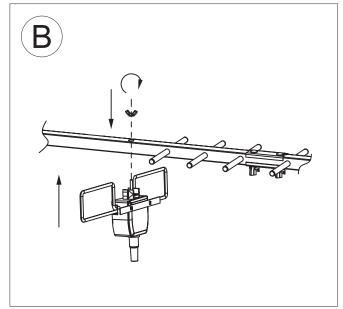
For best results the aerial should be mounted on an outdoor aerial mast and pointed in the direction of the nearest transmitter making sure it is in a position where the transmitter signal will not be obstructed by nearby trees and buildings. If you are in any doubt about the direction in which the aerial should be pointing or the orientation of the aerial (horizontal for main transmitter, vertical for relay transmitter) check your neighbours' aerials. This aerial requires some assembly. If mounting on an existing mast check that the mast is in good condition and firmly fixed.

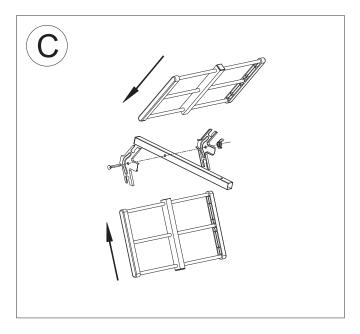
Aerial Connection:

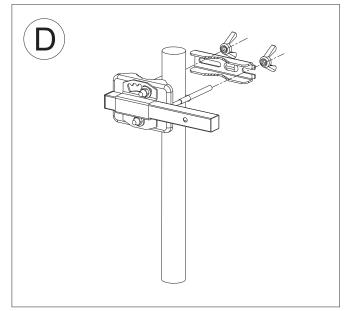


Aerial Connection:









Troubleshooting

No picture?

• Check all connections from aerial to TV.

Poor picture?

- Check all connections from aerial to TV.
- Check aerial is properly aligned to the correct transmitter.
- If the aerial is mounted in a loft, try mounting outside.
- Make sure new digital coax cable has been used throughout the installation.
- Check the transmitter signal is not obstructed by nearby trees or buildings.
- If in a very weak signal area or for long cable runs, installing a masthead amplifier will improve the signal.
- If in a strong signal area, the signal strength may need to be reduced by fitting an attenuator.

©Copyright by IC Plus, all rights reserved. 4fe is a registered trademark of IC Plus. IC Plus is a leading multi-brand distributor and supporting jobs in Ireland. Pictures and images used are for illustrative purposes only and may not be indicative of the product. Please refer to the product PDF on www.icplus of the part number listed on this box.





